## SmartShunt IP65 500 A / 1000 A / 2000 A

www.victronenergy.com

ctron energy



SmartShunt IP65 500 A



SmartShunt IP65 1000 A



SmartShunt IP65 2000 A



The SmartShunt IP65 is an all-in-one battery monitor, only without a display. Your phone acts as the display.

The SmartShunt IP65 is water resistant and is available in a 500 A, 1000 A or 2000 A version.

The SmartShunt IP65 connects via Bluetooth to the VictronConnect app on your phone (or tablet) and you can conveniently read out all monitored battery parameters, like state of charge, time to go, historical information and much more.

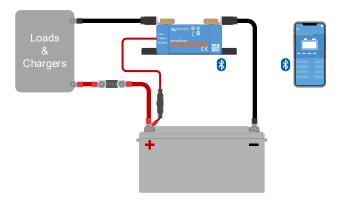
Alternatively, the SmartShunt IP65 can be connected and be read by a GX device. Connection to the SmartShunt is made via a VE.Direct cable.

The SmartShunt is a good alternative for a BMV battery monitor, especially for systems where battery monitoring is needed but less wiring and clutter is wanted.

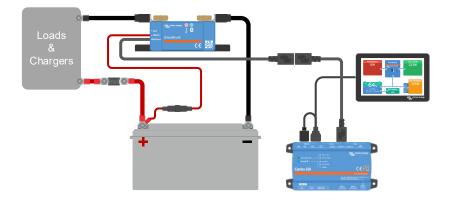
The SmartShunt is equipped with Bluetooth, has a VE.Direct port and an auxiliary connection that can be used to monitor a second battery, for midpoint monitoring, or to connect a temperature sensor.

## Differences compared to BMV-712 Battery Monitor

- No visual and audible alarm (alarms are only visible via the VictronConnect app or GX device).
- No programmable relay.
- Waterproof.
- The shunt is attached to the battery monitor unit.



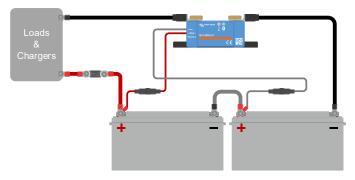
**Basic SmartShunt wiring** 



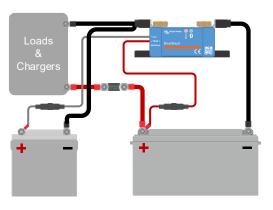
Connecting a SmartShunt to a GX device



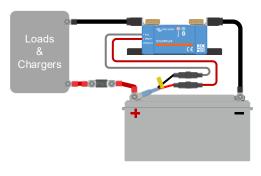
SmartShunt IP65	500 A / 1000 A / 2000 A
Supply voltage range	6.5 - 70 VDC
Current draw	< 1 mA
Input voltage range, auxiliary battery	6.5 - 70 VDC
Battery capacity (Ah)	1 - 9999 Ah
Operating temperature range	-40 +50 °C (-40 – 120 °F)
Measures voltage of second battery, or	Yes
temperature, or midpoint	
Temperature measurement range	-20 +50 °C
VE.Direct communication port	Yes
	UTION & ACCURACY
Current	± 0.01 A
Voltage	± 0.01 V
Amp hours	± 0.1 Ah
State of charge (0 – 100 %)	± 0.1 %
Time to go	±1 min
Temperature (if optional temperature sensor connected)	± 1 °C/°F (0 – 50 °C or 30 – 120 °F)
Accuracy of current measurement	± 0.4 %
Offset	Less than 20 / 40 / 80 mA
Accuracy of voltage measurement	± 0.3 %
INSTALLATION & DIMENSIONS	
	500A: 46 x 120 x 54 mm
Dimensions (h x w x d)	1000A: 68 x 168 x 75 mm
Charles and the holes	2000A: 68 x 168 x 100 mm
Shunt connection bolts	M10 (0.3937 inch)
Protection category	IP65
Cafaty	STANDARDS EN 60335-1
Safety	EN-IEC 61000-6-1 EN-IEC 61000-6-2
Emission / Immunity	EN-IEC 61000-6-3
Automotive	EN 50498
Cables	Two 1.5 m cables with 1 A fuse, for '+' connection
	and starter battery or midpoint connection 1.5 m cable with a VE.Direct socket. Note that a (not
VE.Direct cable	included) VE.Direct cable is needed to connect a GX
	device.
Temperature sensor	Optional (ASS000100000)
A note regarding the range of the Bluetooth signal	The shunt and the electric cables do negatively influence the range of the Bluetooth signal. The
	resulting range of 10-15 meter is however
	satisfactory in most cases.
	The proximity of other electrically conducting elements, such as the metal chassis of a vehicle or
	seawater around the hull if a boat, may reduce the
	range of the Bluetooth signal to an unacceptable
	level. The solution in such a case is to add a VE.Direct Bluetooth Dongle (ASS030536011) to the
	VE.Direct Bluetooth Dongle (ASS030536011) to the system, and to switch off Bluetooth in the
	SmartShunt.
STORED TRENDS Battery voltage, Current, State of Charge % as well	
Data stored	as the Aux input (Battery temperature, or midpoint
	deviation, or starter battery voltage).
Number of days trends data is stored	46



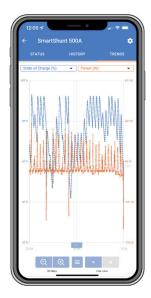
Measuring battery bank midpoint



## Measuring voltage of the starter battery



Measuring battery temperature



Stored trends for SmartShunt

